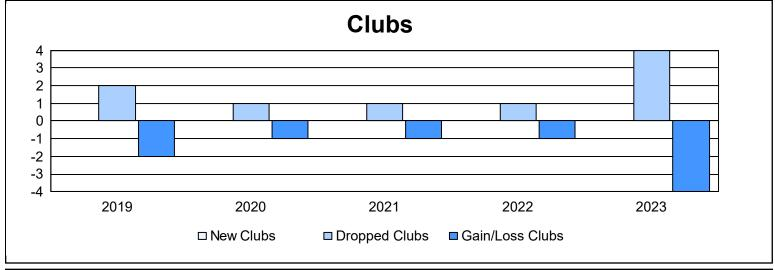
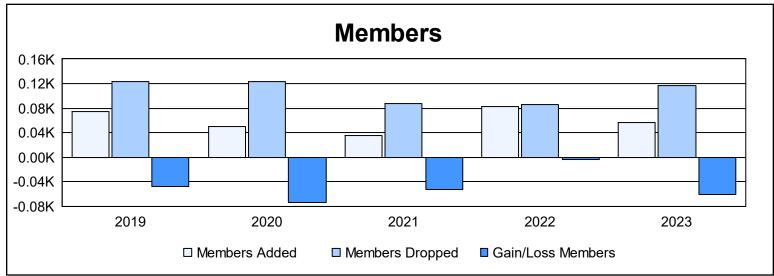
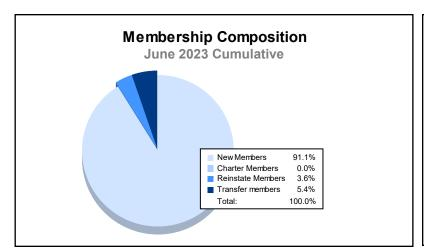
District 33 Y

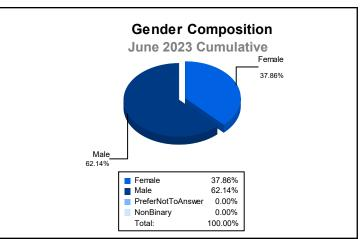
As of June 2023 Cumulative

Year	New Clubs	Dropped Clubs	Gain/ Loss Clubs	New Members	Charter Members	Reinstate Members	Transfer Members	Total Member Added	Total Members Dropped	Gain/ Loss Members
2018-2019	0	2	-2	63	2	8	2	75	123	-48
2019-2020	0	1	-1	48	0	2	0	50	123	-73
2020-2021	0	1	-1	31	0	3	1	35	87	-52
2021-2022	0	1	-1	81	0	0	1	82	86	-4
2022-2023	0	4	-4	51	0	2	3	56	117	-61
Average	0	2	-2	55	0	3	1	60	107	-48









MBR0065 Page 2 of 2 5/10/2024 0:27:00PM